Result Analysis for the Academic Year2019-20(Bsc4th sem)

Total Students	Total Number of Students Appeared	Total Number of Students Passed	Total Number of Students Failed	Pass Percentage
377	377	366	11	97.08%

Total Number of Students Passed	Distinction	First Class	Second Class	Students Failed
366	322	38	05	11

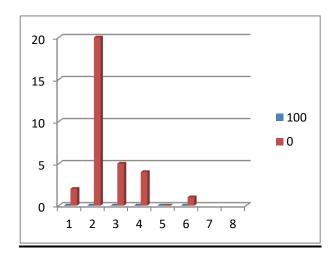
Sl.	Name of the	Register	Maximum	Marks	Percentage
No.	Student	Number	Marks	Obtained	
01.	Pooja	1953114	100	91	91
02.	Veenashree	1953115	100	90	90
03.	Pushpa	1953120	100	90	90
04.	Kavya	1953121	100	93	93
05.	Lakshmi	1953125	100	90	90
06.	Najuma	1953134	100	90	90
07.	Jeelan ahmad khan	1953135	100	90	90
08.	Pooja	1953139	100	90	90
09.	M Sandhya	1953140	100	90	90
10.	Manikeahwari	1953113	100	89	89

Subject Wise Result Analysis for the Academic Year 2019-20 (Bsc 4thsem)

Total	Total	Percentage	Number	Percentage	Percentage
Students	Number of	of	of	of Number	of Students
	Students	Students	Students	of Students	failed
	Appeared	Appeared	Passed	Passed	
377	377	100%	366	97.08%	02.2%

Range of Marks	Number of Students
100	0
90-99	122
80-89	63
70-79	59
60-69	12
50-59	05
40-49	0

<u>Graph</u>



Result Analysis for the Academic Year 2018-19 (BA 4th sem)

Total Students	Total Number of Students Appeared	Total Number of Students Passed	Total Number of Students Failed	Pass Percentage
12	12	08	04	66.%

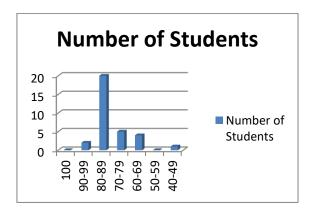
Total Number of Students Passed	Distinction	First Class	Second Class	Students Failed
08	1	1	1	04

Sl.	Name of the	Register	Maximum	Marks	Percentage
No.	Student	Number	Marks	Obtained	
01.	Rajabi	1923486	100	91	91
02.	Renuka	1923481	100	90	90
03.	Pallavi	1923477	100	89	89
04.	Priyanka	1923478	100	89	89
05.	Kavya	1923479	100	89	89
06.	Navaneetha	1923483	100	88	88
07.	Sudha	1923476	100	87	87
08.	Geetanjali	1923485	100	87	87
09.	Jayamma	1923487	100	86	86
10.	K Shivaraj	1923511	100	86	86

Subject Wise Result Analysis for the Academic Year 2018-19 (BA4thsem)

Total	Total	Percentage	Number	Percentage	Percentage
Students	Number of	of	of	of Number	of Students
	Students	Students	Students	of Students	failed
	Appeared	Appeared	Passed	Passed	
12	12	100%	08	66%	44%

Range of Marks	Number of Students
100	0
90-99	0
80-89	0
70-79	01
60-69	01
50-59	06
40-49	0



Result Analysis for the Academic Year 2018-19 (Bsc 4th sem)

Total Students	Total Number of Students Appeared	Total Number of Students Passed	Total Number of Students Failed	Pass Percentage
330	330	273	57	80%

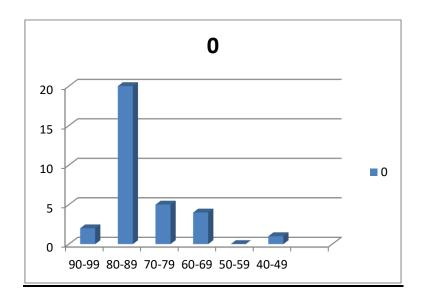
Total Number of Students Passed	Distinction	First Class	Second Class	Students Failed
273	100	173	23	57

Sl.	Name of the	Register	Maximum	Marks	Percentage
No.	Student	Number	Marks	Obtained	
01.	Preethi CG	1647837	100	87	87
02.	Bhimappa	1865616	100	75	75
03.	Suresh	1868837	100	70	70
04.	Umesh	1868841	100	73	73
05.	Raghavendra	1868855	100	74	74
06.	Vidya	1871563	100	71	71
07.	K Anusha	1871565	100	76	76
08.	Umme salma	1871570	100	74	74
09.	Venkan gouda patil	18718571	100	72	72
10.	Ambika	1871586	100	80	80

Subject Wise Result Analysis for the Academic Year 2018-19 (bsc4thsem)

Total	Total	Percentage	Number	Percentage	Percentage
Students	Number of	of	of	of Number	of Students
	Students	Students	Students	of Students	failed
	Appeared	Appeared	Passed	Passed	
330	330	100%	273	90.09	9.1%

Range of Marks	Number of Students
100	0
90-99	0
80-89	51
70-79	149
60-69	62
50-59	24
40-49	0



Result Analysis for the Academic Year 2019-20 (BA 4th sem)

Total Students	Total Number of Students Appeared	Total Number of Students Passed	Total Number of Students Failed	Pass Percentage
71	71	66	05	92.95%

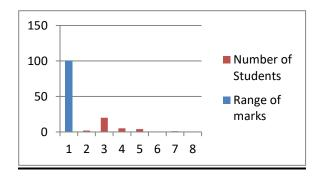
Total Number of Students Passed	Distinction	First Class	Second Class	Students Failed
66	50	14	01	05

Sl.	Name of the	Register	Maximum	Marks	Percentage
No.	Student	Number	Marks	Obtained	
01.	Sudha	1923476	100	87	87
02.	Pallavi	1923477	100	89	89
03.	Priyanka	1923478	100	89	89
04.	Kavya	1923479	100	89	89
05.	Megha M	1923480	100	83	83
06.	Renuka	1923481	100	90	90
07.	Navaneetha	1923483	100	88	88
08.	Eshamma	1923484	100	84	84
09.	Geetanjali	1923485	100	87	87
10.	Rajabi	1923486	100	91	91

Subject Wise Result Analysis for the Academic Year 2018-19(BA4thsem)

Total	Total	Percentage	Number	Percentage	Percentage
Students	Number of	of	of	of Number	of Students
	Students	Students	Students	of Students	failed
	Appeared	Appeared	Passed	Passed	
71	71	100%	66	92.95%	7.9%

Range of Marks	Number of Students
100	0
90-99	02
80-89	35
70-79	27
60-69	07
50-59	01
40-49	0



Result Analysis for the Academic Year 2019-20 (BA4thsem)

Total	Total	Total	Total	Pass
Students	Number of	Number of	Number of	Percentage
	Students	Students	Students	
	Appeared	Passed	Failed	
14	14	11	03	90%

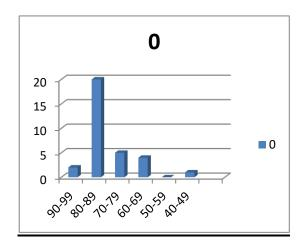
Total Number of Students Passed	Distinction	First Class	Second Class	Students Failed
11	02	09	Nil	03

Sl. No.	Name of the Student	Register Number	Maximum Marks	Marks Obtained	Percentage
01.	Shiva Prasad	1829215	100	79	79
02.	Sana Ruksar	1829228	100	75	75

Subject Wise Result Analysis for the Academic Year 2019-20 (BA 4thsem)

Total	Total	Percentage	Number	Percentage	Percentage
Students	Number of	of	of	of Number	of Students
	Students	Students	Students	of Students	failed
	Appeared	Appeared	Passed	Passed	
14	14	100%	11	90%	10%

Range of Marks	Number of Students
100	0
90-99	0
80-89	0
70-79	04
60-69	07
50-59	0
40-49	0



Result Analysis for the Academic Year 2021-22

B.Sc. IV Sem. (Add) English

Total Students	Total Number of Students Appeared	Total Number of Students Passed	Total Number of Students Failed	Pass Percentage
33	33	33	01	99%

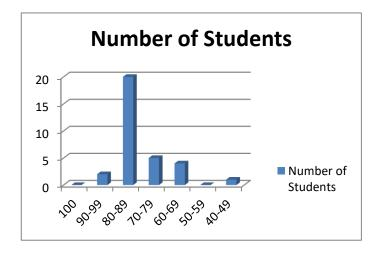
Total Number of Students Passed	Distinction	First Class	Second Class	Students Failed
33	25	06	01	01

Sl.	Name of the	Register	Maximum	Marks	Percentage
No.	Student	Number	Marks	Obtained	
01.	SHOBHA M	S2184144	100	90	90%
02.	SYED SABI FATHIMA	S2184291	100	90	90%
03.	TAQDEES ANAM	S2184355	100	88	88%
04.	VARSHINI	S2184392	100	87	87%
05.	TEJASHVINI G.M	S2184374	100	87	87%
06.	REDDY	S2184221	100	87	87%
	RAGHVENDRA				
07.	JETHENDRA	S2184335	100	86	86%
08.	ABHISHEK	S2184336	100	85	85%
	SINGH				
09.	TANUJA	S2184396	100	85	85%
10.	SYED THASEM BEGUM	S2184403	100	85	85%

Subject Wise Result Analysis for the Academic Year 2021-2022

Ī	Total	Total	Percentage	Number	Percentage	Percentage
	Students	Number of	of	of	of Number	of Students
		Students	Students	Students	of Students	failed
		Appeared	Appeared	Passed	Passed	
Ī	33	33	100%	32	99%	1%

Range of Marks	Number of Students
100	00
90-99	02
80-89	20
70-79	05
60-69	04
50-59	00
40-49	01



DEPARTMENT OF ENGLISH Result Analysis for the Academic Year 2021-22

B.sc IVth sem Basic English

Total Students	Total Number of Students Appeared	Total Number of Students Passed	Total Number of Students Failed	Pass Percentage
293	293	288	05	98.29%

Total Number of	Distinction	First Class	Second Class	Students
Students Passed				Failed
288	40	43	30	05

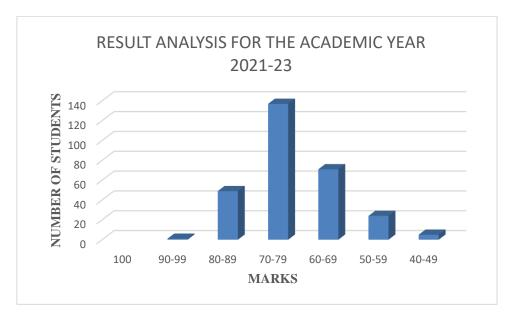
Sl.	Name of the	Register	Maximum	Marks	Percentage
No.	Student	Number	Marks	Obtained	
01.	MANJU	S2184228	100	92	92%
02.	HARINI G	S2184171	100	86	86%
03.	SOMASHEKHARA	S2184162	100	84	84%
04.	LAXMI	S2184233	100	84	84%
05.	CHAITANYA	S2184158	100	82	82%
	YADAV				
06.	NANDITA	S2184169	100	82	82%
07.	NAGANAGOUDA	S2184224	100	81	81%
	NADAGOUDA				
08.	SHRUTHI H.S	S2184239	100	81	81%
09.	TANIYA BEGUM	S2184162	100	80	80%
10.	SAROJA	S2184156	100	80	80%

Subject Wise Result Analysis for the Academic Year 2021-22

Total	Total	Percentage	Number	Percentage	Percentage
Students	Number of	of	of	of Number	of Students
	Students	Students	Students	of Students	failed
	Appeared	Appeared	Passed	Passed	
293	293	100%	288	101.73%	0.586

Range of Marks	Number of Students
100	00
90-99	01
80-89	49
70-79	137
60-69	71
50-59	24
40-49	05

<u>Graph</u>



DEPARMENT OF ENGLISH Result Analysis for the Academic Year 2020-21

B.A IV SEM .Basic English

Total Students	Total Number of Students Appeared	Total Number of Students Passed	Total Number of Students Failed	Pass Percentage
		I usseu	1 direc	
107	107	63	44	59%

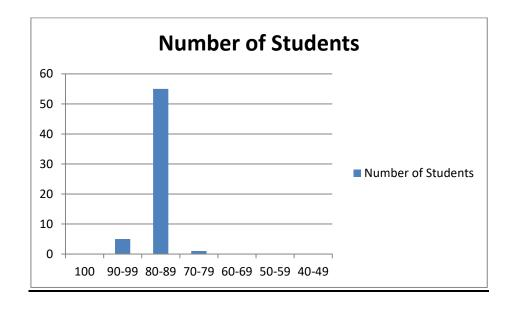
Total Number of	Distinction	First Class	Second Class	Students
Students Passed				Failed
63	63	Nil	Nil	44

Sl.	Name of the	Register	Maximum	Marks	Percentage
No.	Student	Number	Marks	Obtained	
01.	SRIRAKSH	2024608	100	93	93
02.	AFREEN	2024625	100	92	92
03.	ASHA BEE	2024626	100	90	90
04.	SHMA BEGUM	2024627	100	90	90
05.	MOSHAPPA	2024640	100	89	89
06.	TALAWAR	2024651	100	89	89
	SANGITA				
07.	RIYAZ PASHA	2024669	100	89	89
08.	DEVARAJ	2024688	100	89	89
09.	SANTOSH	2024689	100	89	89
10.	RAJAMAHAMMAD	2024691	100	89	89

Subject Wise Result Analysis for the Academic Year 2020-21

	Total	Total	Percentage	Number	Percentage	Percentage
	Students	Number of	of	of	of Number	of Students
		Students	Students	Students	of Students	failed
		Appeared	Appeared	Passed	Passed	
ĺ	107	107	100%	64	59%	44

Range of Marks	Number of Students
100	00
90-99	05
80-89	55
70-79	01
60-69	00
50-59	00
40-49	00



Result Analysis for the Academic Year 2020-2021

B.A VI sem (Opt)English

Total Students	Total Number of Students Appeared	Total Number of Students Passed	Total Number of Students Failed	Pass Percentage
15	15	14	1	99%

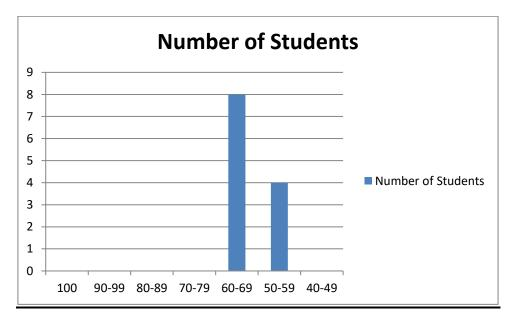
Total Number of Students Passed	Distinction	First Class	Second Class	Students Failed
14		08	04	01

Sl.	Name of the	Register	Maximum	Marks	Percentage
No.	Student	Number	Marks	Obtained	
01.	PALLAVI	1923477	100	67	67%
02.	HANUMANTI	1923499	100	67	67%
03.	SUDHA	1923476	100	66	66%
04.	RANGAMMA	1923507	100	64	64%
05.	SHIREESH	1923535	100	64	64%
	PATIL				
06.	VENKTESH	1923514	100	62	62%
07.	TAVYAPPA	1923521	100	62	62%
08.	SAHANA	1923528	100	61	61%
	NAYAK				
09.	RAMESH	1923510	100	55	55%
10.	N RAVIKUMAR	1923547	100	55	55%

Subject Wise Result Analysis for the Academic Year 2020-2021

Total	Total	Percentage	Number	Percentage	Percentage
Students	Number of	of	of	of Number	of Students
	Students	Students	Students	of Students	failed
	Appeared	Appeared	Passed	Passed	
15	15	100%	14	99%	1%

Range of Marks	Number of Students
100	
90-99	
80-89	
70-79	
60-69	08
50-59	04
40-49	



Result Analysis for the Academic Year 2020-2021

BCA. IV SEM Basic English

Total Students	Total Number of Students Appeared	Total Number of Students Passed	Total Number of Students Failed	Pass Percentage
19	19	17	02	98%

Total Number of	Distinction	First Class	Second Class	Students
Students Passed				Failed
17	17			02

Top 10 Scorers

Sl.	Name of the	Register	Maximum	Marks	Percentage
No.	Student	Number	Marks	Obtained	
01.	AFNAN	2043894	100	93	93%
02.	MOHAMMADI BEGUM	2043896	100	92	92%
03.	SUMA	2043912	100	90	90%
04.	KAVYA	2043895	100	90	90%
	AMBURE				
05.	G GAYATRI	2043911	100	89	89%
06.	NAVEEN	2043900	100	88	88%
	BABSHETTE				
07.	VIKAS P	2043905	100	86	86%
08.	V RAMYA	2043907	100	84	84%
09.	SACHIN T	2043904	100	84	84%
10.	PAVN	2043891	100	84	84%
	KULKARNI				

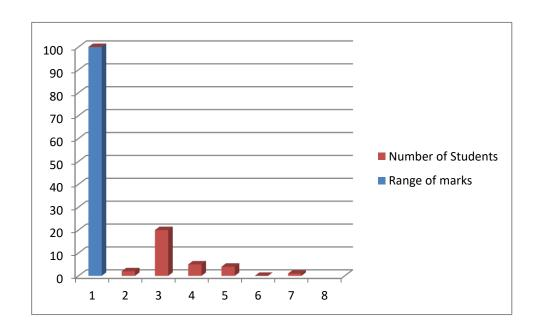
:

Subject Wise Result Analysis for the Academic Year 2020-2021

BCA. IV SEM Basic English

Total	Total	Percentage	Number	Percentage	Percentage
Students	Number of	of	of	of Number	of Students
	Students	Students	Students	of Students	failed
	Appeared	Appeared	Passed	Passed	
19	19	100%	17	98%	2%

Range of Marks	Number of Students
100	
90-99	04
80-89	10
70-79	03
60-69	
50-59	
40-49	



Result Analysis for the Academic Year 2022-23

BA VI SEM (OPT) English

Total Students	Total Number of Students Appeared	Total Number of Students Passed	Total Number of Students Failed	Pass Percentage
25	25	25	0	100%

Total Number of	Distinction	First Class	Second Class	Students
Students Passed				Failed
25	21	04		0

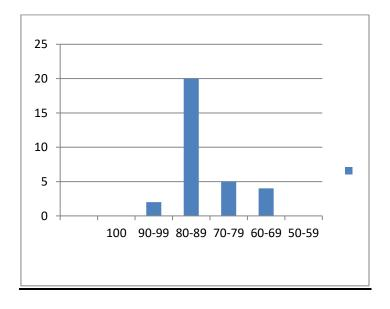
Sl.	Name of the	Register	Maximum	Marks	Percentage
No.	Student	Number	Marks	Obtained	
01.	K JAYAMMA	A2135709	100	86	86%
02.	DAVALASAB	A2135663	100	84	84%
03.	SWATI	A2135657	100	84	84%
04.	PANDU	A2135742	100	84	84%
05.	GOUSIYA BANU	A2135696	100	84	84%
06.	MD SOHEL	A2135670	100	84	84%
07.	UDAY KUMAR	A2135643	100	83	83%
08.	SATISH	A2135648	100	83	83%
	KAMBLETTI				
09.	ARUN KUMAR	A2135697	100	83	83%
10.	ANJINAMMA	A2135748	100	82	82%

Subject Wise Result Analysis for the Academic Year 2022-23

B.A VI SEM (OPT)English

Total	Total	Percentage	Number	Percentage	Percentage
Students	Number of	of	of	of Number	of Students
	Students	Students	Students	of Students	failed
	Appeared	Appeared	Passed	Passed	
25	25	100%	25	100%	0

Range of Marks	Number of Students
100	00
90-99	00
80-89	18
70-79	05
60-69	02
50-59	00
40-49	00



Result Analysis for the Academic Year 2021-22

BA VI SEM (Basic) English

Total Students	Total Number of Students Appeared	Total Number of Students Passed	Total Number of Students Failed	Pass Percentage
118	118	118	00	100%

Total Number of	Distinction	First Class	Second Class	Students
Students Passed				Failed
118	17	53	41	03

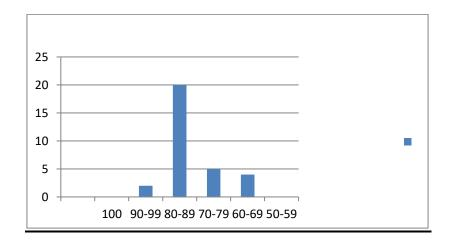
Sl.	Name of the	Register	Maximum	Marks	Percentage
No.	Student	Number	Marks	Obtained	
01.	SAMEENA	A2135685	100	83	83%
	BEGUM				
02.	SHIVU KUIMAR	A2135741	100	82	82%
03.	SWATI	A2135657	100	82	82%
04.	JAVERIYA	A2135726	100	81	81%
	MUSKAN				
05.	KARIMUNNISA	A2135745	100	80	80%
	BEGUM				
06.	SIDDMMA	A2135693	100	79	79%
07.	BASVARAJ	A2135648	100	77	77%
	MARATHI				
08.	SWATI	A2135648	100	77	77%
	KAMBLETTI				
09.	ANIJINAYYA	A2135716	100	77	77%
10.	SUMA M	A2135733	100	77	77%

Subject Wise Result Analysis for the Academic Year 2022-23

B.A VI SEM (OPT)English

Total	Total	Percentage	Number	Percentage	Percentage
Students	Number of	of	of	of Number	of Students
	Students	Students	Students	of Students	failed
	Appeared	Appeared	Passed	Passed	
118	118	100			0

Range of Marks	Number of Students
100	00
90-99	00
80-89	05
70-79	24
60-69	28
50-59	21
40-49	13



Result Analysis for the Academic Year 2021-22

BCA VI SEM (Basic) English

Total Students	Total Number of Students	Total Number of Students	Total Number of Students	Pass Percentage
	Appeared	Passed	Failed	
18	18	18	00	100%

Total Number of Students Passed	Distinction	First Class	Second Class	Students Failed
18	04	07	07	00

Sl.	Name of the	Register	Maximum	Marks	Percentage
No.	Student	Number	Marks	Obtained	
01.	APOORVA N	B2151783	100	82	82%
02.	PAVITRA	B2151788	100	75	75%
03.	BASAMMA	B2151792	100	75	75%
04.	JYOTHI	B2151790	100	75	75%
05.	SHIVALEELA	B2151794	100	73	73%
06.	SALEEHA	B2151789	100	71	71%
	SAMREEN				
07.	Y SUSHMA	B2151785	100	69	69%
08.	SAMARTH B	B2151785	100	69	69%
09.	HEERA	B2151800	100	66	66%
10.	MAHANTESH	B2151797	100	63	63%
	PATIL D				

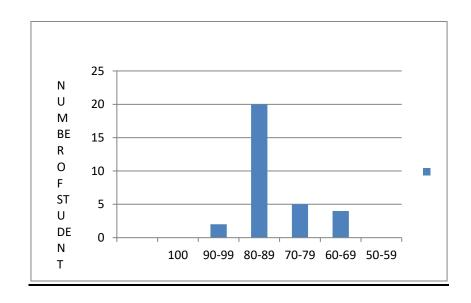
Subject Wise Result Analysis for the Academic Year 2021-22

BCA VI SEM (Basic)English

Total	Total	Percentage	Number	Percentage	Percentage
Students	Number of	of	of	of Number	of Students
	Students	Students	Students	of Students	failed
	Appeared	Appeared	Passed	Passed	
18	18	100%	18	100%	0%

Range of Marks	Number of Students
100	00
90-99	00
80-89	01
70-79	05
60-69	05
50-59	06
40-49	01

<u>Graph</u>



Result Analysis for the Academic Year 2021-22

BA VI SEM (OPT) English

Total Students	Total Number of Students Appeared	Total Number of Students Passed	Total Number of Students Failed	Pass Percentage
	¹ ippeared	1 absca	1 uncu	
52	26	26	00	100%

Total Number of	Distinction	First Class	Second Class	Students
Students Passed				Failed
52	26	00	00	00

Sl.	Name of the	Register	Maximum	Marks	Percentage
No.	Student	Number	Marks	Obtained	
01.	P MONIKA	2068940	100	95	95%
02.	TAZIEN AIMAN	2068936	100	94	94%
03.	VARUN KUMAR	2068918	100	94	94%
	G				
04.	ANUSHA KEELI	2068858	100	94	94%
05.	NAVITHA	2068870	100	93	93%
06.	RAKSHITHA	2068871	100	93	93%
	RACHEL				
07.	VINIK A	2068877	100	90	90%
08.	SHAKEEL	2068905	100	90	90%
	FARHEEN				
09.	SUDARSHAN	2068921	100	89	89%
10.	SONALI P	2068974	100	89	89%
	BANTIA				

Subject Wise Result Analysis for the Academic Year 2022-23

B.A VI SEM (OPT)English

Total	Total	Percentage	Number	Percentage	Percentage
Students	Number of	of	of	of Number	of Students
	Students	Students	Students	of Students	failed
	Appeared	Appeared	Passed	Passed	
26	26	100%	26	100%	0%

Range of Marks	Number of Students
100	00
90-99	11
80-89	13
70-79	00
60-69	00
50-59	00
40-49	00

<u>Graph</u>

